How to Assemble

Slat Window Boxes Metal Brackets for Wall Mounting

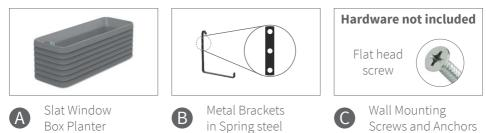
> Download Instructions Descarga las instrucciones Instructions de téléchargement Anleitung herunterladen



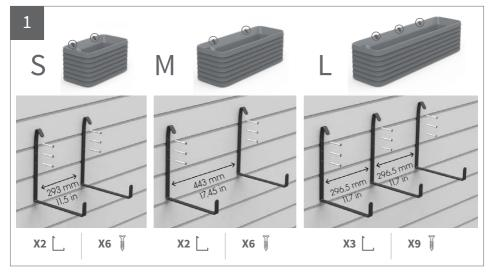
CRESCENT

TruDropone

Parts:



Instructions:








Hang the Metal Brackets to the wall.



First insert the upper edge of the planter under the bracket clip.



Then, swing the bottom of the planter towards the wall until the clips on lower part of the bracket clips are fully inserted into the planter openings.



Now it's secured!



We love to see gardens grow, share your stories with us or connect to ask us for advice.

/crescentgardens

 \bigcirc /crescentgarden \bigcirc /crescentgarden